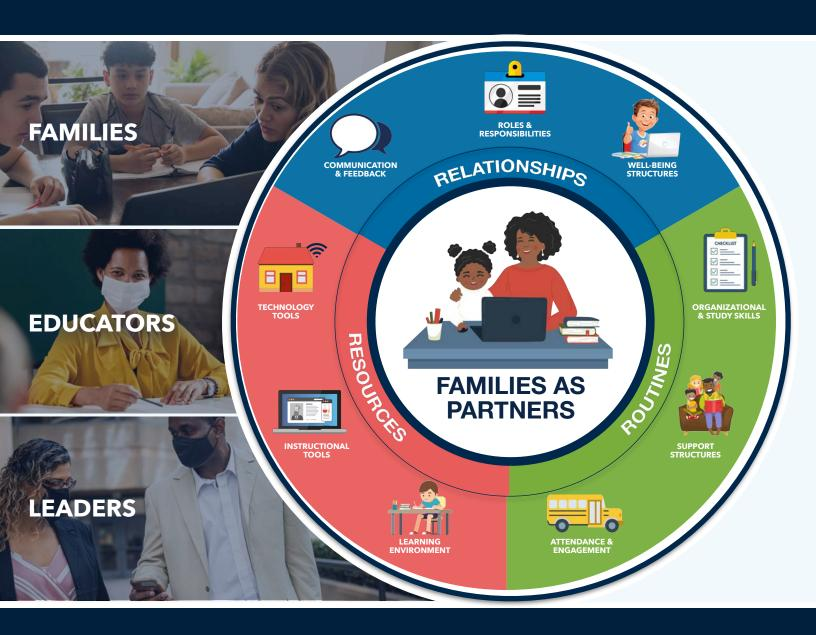

FAMILIES AS PARTNERS SUPPORTING RELATIONSHIPS, ROUTINES, AND RESOURCES









This resource focuses on supporting educators' capacity to transition effective partnering practices used in traditional formats into remote/hybrid learning environments.

RELATIONSHIPS

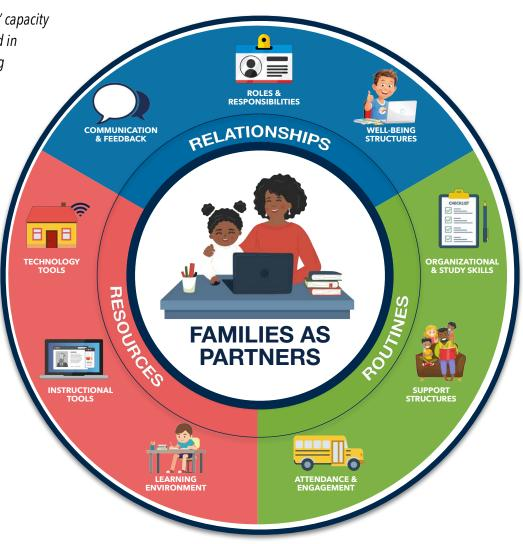
POSITIVE CONNECTIONS that foster interaction and establish a nurturing environment of trust and support.

ROUTINES

REHEARSED AND PREDICTABLE **PRACTICES** that provide structure to support efficient and effective learning.

RESOURCES

MATERIALS, TOOLS, AND SUPPLIES to support active learning and skill development.



HOW HAS COVID-19 IMPACTED TEACHING & LEARNING?

FAMILIES

The ROLE OF FAMILIES IN THE **LEARNING PROCESS HAS SHIFTED**, putting new responsibilities on parents and caregivers.

PARENTS, SIBLINGS, GRANDPARENTS, DAYCARE PROVIDERS, AND OTHER PARTNERS ARE SUPPORTING **LEARNERS** while attending to other responsibilities.

EDUCATORS

- **EDUCATORS** have taken on the challenge of **SHIFTING TEACHING** AND LEARNING INTO REMOTE FORMATS.
- Teachers are **DEVELOPING** RELATIONSHIPS, ADJUSTING **ROUTINES, AND LEVERAGING RESOURCES TO SUPPORT** family **PARTNERSHIPS** and student learning.

LEADERS

- **ADMINISTRATORS** have **FOSTERED THE TRANSITION OF traditional PARTNERING PRACTICES** into remote/hybrid learning environments.
- Leaders are **ADJUSTING** remote/ hybrid learning PLANS BASED ON FEEDBACK from educators and families.



COMMUNICATION AND FEEDBACK

BE EXPLICIT, BE CONSISTENT, BE ADAPTABLE

TRADITIONAL BEST PRACTICES WITH A TWEAK

CONNECTING WITH PARENTS¹

Address Parents by Name

Lead with Good News

IRADITIONAL PRACTICES

Make Positive Calls Home

Communicate Often



Listen to Learn

Thank Parents

Leverage Technology Tools

Smile

5 TEACHER COMMUNICATION TIPS

- PROMOTE TWO-WAY COMMUNICATION
 Encourage interactive communication by asking parents for feedback and sending personalized messages. 19
- CONSIDER PARENT PREFERENCES

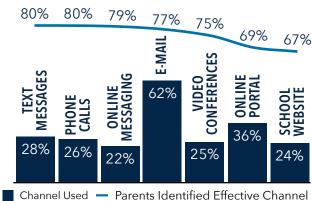
 The communication approach impacts the effectiveness.

 See the "Communication Channels" data below. 12
- BE CONCISE
 Keep messages short and clear. Families are busy. Use bullets, graphics, pictures, and headlines. 15
- 4 BE CLEAR AND WARM

 To prompt action, messages must be clear and the tone should be motivating. Jargon can cause confusion. 11
- USE TECHNOLOGY TOOLS

 Identify tools your district has adopted that can be used to support effective and timely communication. 15

COMMUNICATION CHANNELS12



HELPFUL TOOLS	USE CASE
WEB CONFERENCING	I use an application, such as Zoom, to hold virtual face-to-face meetings with families.
COMMUNICATION SYSTEMS	I use an application, such as Remind, to text personalized messages to caregivers .
LEARNING SYSTEMS (GOOGLE)	I use features in learning systems to interact asynchronously with parents.
ONLINE PORTALS	I post attendance and grades for parents in the student system.

RELATIONSHIPS

POSITIVE CONNECTIONS that foster interaction and establish a nurturing environment of trust and support.



COMMUNICATION AND FEEDBACK

BE EXPLICIT, BE CONSISTENT, BE ADAPTABLE

USE THE TOOLS BELOW TO REFLECT AND PLAN

Check your strengths and write notes related to your existing practices and future plans. As you record your thoughts remember to be explicit, consistent, and adaptable. After you've reflected, use the chart below to share ideas with your colleagues.

CELEBRATE YOUR CURRENT SUCCESSES:
RECORD IDEAS YOU'D LIKE TO EXPLORE FURTHER:
IDENTIFY SUPPORT AND RESOURCES YOU WILL NEED:
IDENTIFICATION AND RESCONCES TOO WILL NEED.

RELATIONSHIPS


POSITIVE CONNECTIONS that foster interaction and establish a nurturing environment of trust and support.



COMMUNICATION AND FEEDBACK

BE EXPLICIT, BE CONSISTENT, BE ADAPTABLE

CHECK OUT LEADING RESEARCHERS



WHY SCHOOL COMMUNICATION MATTERS

KITTY PORTERFIFID & MFG CARNES

There are so many competing priorities within a school day, communication is a function often completed in haste and out of need versus with thoughtful and intentional planning. This text addresses how to think more strategically about communications in order to more effectively reach all stakeholders. Listening to learn is just one of the many key communication and feedback strategies addressed in this resource.

ACT NOW STRATEGIES AND TOOLS

BEST PRACTICE

LISTEN TO LEARN

When you really listen to the needs of a stakeholder, you can hear what they are actually saying and provide support that is tailored to their specific need. How do you listen to the person who is supporting student learning at home if they are not sure how to get in contact with you?

Do not assume families know how to support student learning in a remote or hybrid learning setting or know how to seek help when needed. Consider using templated letters of key contacts, including phone numbers and email addresses. Additionally, include best times to make contact and expected response times. This strategy will foster two-way communication between school and home.

Templated letters can be created by teachers and leaders alike. A templated communication can be shared in a printed or electronic form. It can be posted on a website or stored in a shared drive for multiple users to access and update. A templated communication creates consistency across a school district or building, an aspect of two-way communication that is valued by stakeholders.

SEE IT IN ACTION

SAMPLE RESOURCE



Communications & Feedback CONTACT INFORMATION TEMPLATE



AVAILABLE ONLINE:

RELATIONSHIPS

POSITIVE CONNECTIONS that foster interaction and establish a nurturing environment of trust and support.

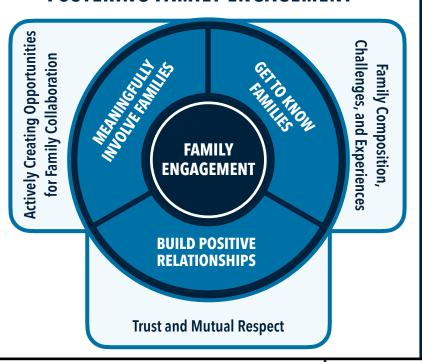


ROLES & RESPONSIBILITIES

BE EXPLICIT, BE CONSISTENT, BE ADAPTABLE

TRADITIONAL BEST PRACTICES WITH A TWEAK

FOSTERING FAMILY ENGAGEMENT 16



AREAS OF FAMILY INVOLVEMENT 16

PARENTING

HOME ENVIRONMENT SUPPORTS LEARNING

COMMUNICATING TWO-WAY COMMUNICATION

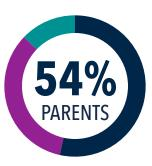
VOLUNTEERING

FAMILY SCHOOL PROGRAM SUPPORT **LEARNING**

FAMILIES INVOLVED IN LEARNING AT HOME



REMOTE LEARNING PREPARED12



DATA TO INFORM

REPORT THAT THEY FEEL PREPARED TO **SUPPORT** THEIR CHILD DOING **SCHOOLWORK AT** HOME.

Prepared

Somewhat

Not

FAMILIES SUPPORTING LEARNING 17

- **LEARNING SPACE**
 - Assist children in creating a learning space and schedule
- **ENCOURAGEMENT**

Offer encouragement to support engagement and learning

- **SUPPORT** Provide help when children need assistance
- BALANCE Balance learning and social-emotional needs

RELATIONSHIPS

POSITIVE CONNECTIONS that foster interaction and establish a nurturing environment of trust and support.



ROLES & RESPONSIBILITIES

BE EXPLICIT, BE CONSISTENT, BE ADAPTABLE

USE THE TOOLS BELOW TO REFLECT AND PLAN

Check your strengths and write notes related to your existing practices and future plans. As you record your thoughts remember to be explicit, consistent, and adaptable. After you've reflected, use the chart below to share ideas with your colleagues.

CELEBRATE YOUR CURRENT SUCCESSES:

RECORD IDEAS YOU'D LIKE TO EXPLORE FURTHER:	
IDENTIFY SUPPORT AND RESOURCES YOU WILL NEED:	

RELATIONSHIPS


POSITIVE CONNECTIONS that foster interaction and establish a nurturing environment of trust and support.



ROLES & RESPONSIBILITIES

BE EXPLICIT, BE CONSISTENT, BE ADAPTABLE

CHECK OUT LEADING RESEARCHERS



THE DISTANCE LEARNING PLAYBOOK

DOUGLAS FISHER, NANCY FREY, AND JOHN HATTIE

The pandemic teaching of mid-2020 was not really distance learning, but rather crisis teaching. But starting now, teachers have the opportunity to prepare for distance learning with purpose and intent—using what works best to accelerate students' learning while maintaining an indelible focus on equity. This text provides insight in applying best instructional practices to a remote or distance learning environment.

ACT NOW STRATEGIES AND TOOLS

BEST PRACTICE

PARENTS AS PARTNERS

Students are supported in different ways in a remote or hybrid learning environment. Some learners have a parent at home to help them, while other learners are learning with the assistance of a grandparent or from a childcare facility. There are learners completing their academic assignments alone, while others are working in an environment filled with other siblings or family members. Some students are completing schoolwork during hours that mirror the traditional school day, while others are learning in the evening or on the weekends.

It is important to understand that the at-home experience a student is encountering when learning at a distance is not an equitable experience. One size does not fit all. Partnering with parents, or whomever is providing a network of support for remote or hybrid student learning is a key practice.

Establishing a means of **soliciting insight** into how the remote learning experience is going is a great method for developing and strengthening the home-to-school partnership.

SEE IT IN ACTION

SAMPLE RESOURCE



Roles & Responsibilities LEARNING CONVERSATION FORM



AVAILABLE ONLINE:

RELATIONSHIPS

POSITIVE CONNECTIONS that foster interaction and establish a nurturing environment of trust and support.




WELL-BEING STRUCTURES

BE EXPLICIT, BE CONSISTENT, BE ADAPTABLE

TRADITIONAL BEST PRACTICES WITH A TWEAK

SUPPORTING THE WHOLE CHILD²



COVID TEEN PERSPECTIVE Percentage of teens who say remote learning is ... compared to in-person schooling **Much worse** 19% 40% Worse The same 21% 10% Better 9% **Much better**

FAMILIES SUPPORTING STUDENTS IN COPING WITH COVID-19 CHANGES 13



REMAIN CALM, LISTEN, AND OFFER REASSURANCE

- BE A ROLE MODEL
- **FOCUS ON THE POSITIVE**
- **MAINTAIN A ROUTINE**
- **HELP OTHERS**

TALK TO CHILDREN AND PROVIDE ACCURATE INFO

- **ENCOURAGE DISCUSSIONS**
- **CORRECT MISINFORMATION**
- **MONITOR CONTENT APPROPRIATENESS**

ENCOURAGE HEALTHY LIFESTYLE PRACTICES

*Rounded

- **GOOD HYGIENE**
- **BALANCED DIET**
- **EXERCISE**
- **REST / SLEEP**



RELATIONSHIPS

POSITIVE CONNECTIONS that foster interaction and establish a nurturing environment of trust and support.



WELL-BEING STRUCTURES

BE EXPLICIT, BE CONSISTENT, BE ADAPTABLE

USE THE TOOLS BELOW TO REFLECT AND PLAN

Check your strengths and write notes related to your existing practices and future plans. As you record your thoughts remember to be explicit, consistent, and adaptable. After you've reflected, use the chart below to share ideas with your colleagues.

CELEBRATE YOUR CURRENT SUCCESSES:
RECORD IDEAS YOU'D LIKE TO EXPLORE FURTHER:
IDENTIFY SUPPORT AND RESOURCES YOU WILL NEED:

RELATIONSHIPS


POSITIVE CONNECTIONS that foster interaction and establish a nurturing environment of trust and support.



WELL-BEING STRUCTURES

BE EXPLICIT, BE CONSISTENT, BE ADAPTABLE

CHECK OUT LEADING RESEARCHERS



SOCIAL EMOTIONAL LEARNING IN THE CLASSROOM

WILLIAM RIBAS, DEBORAH BRADY, AND JANE HARDIN

During the pandemic, placing priority on supporting the whole child is paramount. In a remote or hybrid learning environment, it is critical that families and educators partner to implement wellbeing structures that encourage an atmosphere of positivity and hope for students. This text provides readers with actionable classroom strategies that can be used in a remote or hybrid learning environment to develop student well-being skills to use now and in the future.

ACT NOW STRATEGIES AND TOOLS

BEST PRACTICE


HEALTHY HOME HABITS

It is important for learners to start the day off on the right foot. Developing healthy habits at home is just one method for creating positive well-being structures for student learning. Families and educators can partner to support healthy habits at home. Making healthy food choices, ensuring personal hygiene, and participating in physical activity are all great healthy habits to make part of a daily well-being structure.

Abraham Lincoln said, "give me six hours to chop down a tree and I will spent the first four hours sharpening the axe." Having a plan in place is more than half the battle in achieving successful outcomes. Students, families and educators can partner together to create a student well-being plan to support healthy home habits. A student wellbeing plan can be incorporated into synchronous or asynchronous remote and hybrid lesson plans. Implementation of a plan provides an opportunity for conversation between students and a means for determining if other supports are needed for a student to find wellbeing success in a remote or hybrid setting.

SEE IT IN ACTION

SAMPLE RESOURCE



Well-being Structures STUDENT WELL-BEING PLAN



AVAILABLE ONLINE:

RESEARCH TO INFORM

FAMILIES AS PARTNERS SUPPORTING TEACHING AND LEARNING AT HOME

ROUTINES

REHEARSED AND PREDICTABLE PRACTICES that provide structure to support efficient and effective learning.



ORGANIZATIONAL & STUDY SKILLS

BE EXPLICIT, BE CONSISTENT, BE ADAPTABLE

TRADITIONAL BEST PRACTICES WITH A TWEAK

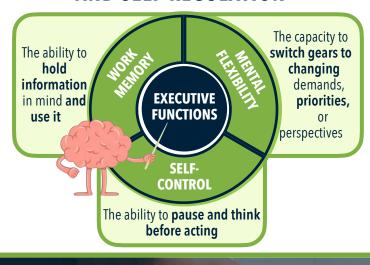
SUPPORTING TEENS WITH ORGANIZATION AND INDEPENDENCE⁵

A List of Activities Teens Can Use to Build Study and Organizational Skills

✓	TASK	DETAILS
	BREAK PROJECTS DOWN	CHUNK PROJECT INTO MANAGEABLE PIECES
	DEVELOP REASONABLE PLANS	IDENTIFY ALL STEPS AND RELATED TIMELINES. USE TOOLS LIKE CALENDARS
	SELF-MONITOR	SET TIMER, CHECK ATTENTION AND UNDERSTANDING, AND ADJUST AS NECESSARY

✓	TASK	DETAILS
	MINIMIZE DISTRACTIONS	REFRAIN FROM MULTITASKING AND ADDRESS FACTORS THAT IMPACT FOCUS
	USE MEMORY SUPPORTS	WRITE THINGS DOWN OR USE A MNEMONIC DEVICE
	REFLECT AND REFINE	THINK ABOUT YOUR EXPERIENCE TO PROMOTE CONTINUOUS IMPROVEMENT

DIMENSIONS OF EXECUTIVE FUNCTIONS AND SELF-REGULATION5



CORE LIFE SKILLS DEVELOPMENT⁴

PLANNING Develop and implement plans







FLEXIBILITY Adapt to changing situations

ROUTINES

REHEARSED AND PREDICTABLE PRACTICES that provide structure to support efficient and effective learning.



ORGANIZATIONAL & STUDY SKILLS

BE EXPLICIT, BE CONSISTENT, BE ADAPTABLE

USE THE TOOLS BELOW TO REFLECT AND PLAN

Check your strengths and write notes related to your existing practices and future plans. As you record your thoughts remember to be explicit, consistent, and adaptable. After you've reflected, use the chart below to share ideas with your colleagues.

CELEBRATE YOUR CURRENT SUCCESSES:
RECORD IDEAS YOU'D LIKE TO EXPLORE FURTHER:
IDENTIFY SUPPORT AND RESOURCES YOU WILL NEED:
IDENTIFICATION AND RESCORCES TOO WILE REED.

ROUTINES


REHEARSED AND PREDICTABLE PRACTICES that provide structure to support efficient and effective learning.



ORGANIZATIONAL & STUDY SKILLS

BE EXPLICIT, BE CONSISTENT, BE ADAPTABLE

CHECK OUT LEADING RESEARCHERS



THE GIFT OF FAILURE: HOW THE BEST PARENTS CAN LEARN TO LET GO SO THEIR CHILDREN CAN SUCCEED

JESSICA LAY

Remote and hybrid learning environments provide students the opportunity to enhance autonomy and competence skills. Providing praise from a distance can build student confidence and selfesteem. The author of this text shares with the reader practical scenarios for encouraging student independence.

ACT NOW STRATEGIES AND TOOLS

BEST PRACTICE

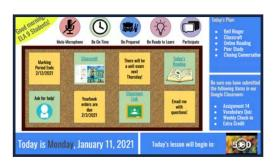
ENCOURAGE INDEPENDENCE

Encouraging student independence is a valuable goal, especially in a remote or hybrid learning environment. As many learners are experiencing remote and hybrid learning with different levels of support at home, it is pertinent to student success that learners know what they need to be doing and where to source the tools needed to be successful. Students need resources to support organizational and study skills at home. For those students who are learning with a network of support, it is important families and caregivers also know where to source assignments and instructional content so they can be a partner in learning.

Utilizing a templated classroom agenda provides consistency for students and families supporting learning at home. Implementing a classroom agenda each day also encourages student **independence**. Classroom agendas can be electronic or printed. They can be posted in a virtual classroom or emailed to families. When families know what to expect, they can support students' implementation of effective home organizational structures.

SEE IT IN ACTION

SAMPLE RESOURCE



Organizational & Study Skills **CLÁSSROOM AGENDÁ TEMPLATES**



AVAILABLE ONLINE:

ROUTINES

REHEARSED AND PREDICTABLE PRACTICES that provide structure to support efficient and effective learning.



SUPPORT STRUCTURES

BE EXPLICIT, BE CONSISTENT, BE ADAPTABLE

TRADITIONAL BEST PRACTICES WITH A TWEAK

THE FOUR PRINCIPLES OF DELIBERATE PRACTICE8

A Structure Families can Reinforce

WORK ON WEAKNESSES

ENCOURAGE CHILDREN TO FOCUS ON THE THINGS THAT ARE HARD FOR THEM. PRACTICE WILL HELP THEM IMPROVE.

GIVE FULL CONCENTRATION

ENCOURAGE CHILDREN TO AVOID DISTRACTIONS THAT MAKE IT DIFFICULT TO STAY ON TASK.

GET **FEEDBACK**

ENCOURAGE CHILDREN TO SEEK FEEDBACK AND ASK TEACHERS, COACHES, AND OTHERS FOR SUPPORT.

REFLECT **AND REFINE**

ENCOURAGE CHILDREN TO KEEP WORKING ON THEIR WEAKNESSES AND STAY ON TASK UNTIL THEY MASTER THEIR SPECIFIC GOAL.

Note the strategy above can be applied to academics, athletics, the arts, and other student priorities.

DISTRICT PROVIDED RESOURCES PARENTS FIND EXTREMELY HELPFUL¹²

PERSONAL TECHNOLOGY

53%

PERSONAL GUIDANCE FOR HOW TO BEST SUPPORT YOUR CHILD

47%

REGULAR ACCESS TO YOUR CHILD'S TEACHER(S)

44%

OPTION FOR REMOTE ONE-ON-ONE TIME WITH A TEACHER

44%

PRINTED VERSIONS OF CLASS **MATERIALS**

43%

REMOTE LEARNING SUPPORT STRUCTURES THAT FOSTER RELATIONSHIP BUILDING9

Do not depend on parents to help students get "unstuck"

RELATIONSHIP BUILDING CHARACTERISTICS	ALIGNED SUPPORT STRUCTURES
ЕМРАТНҮ	Virtual Office Hours for SupportVirtual Check-In Family Conferences
POSITIVE REGARD	 Use of Voice Technology Tools to Provide Student Feedback
STUDENT-CENTERED	 Student Conferences to Support Identification of Strengths / Goals

ROUTINES

REHEARSED AND PREDICTABLE PRACTICES that provide structure to support efficient and effective learning.



SUPPORT STRUCTURESBE EXPLICIT, BE CONSISTENT, BE ADAPTABLE

USE THE TOOLS BELOW TO REFLECT AND PLAN

Check your strengths and write notes related to your existing practices and future plans. As you record your thoughts remember to be explicit, consistent, and adaptable. After you've reflected, use the chart below to share ideas with your colleagues.

CELEBRATE YOUR CURRENT SUCCESSES:
RECORD IDEAS YOU'D LIKE TO EXPLORE FURTHER:
IDENTIFY SUPPORT AND RESOURCES YOU WILL NEED:

ROUTINES

REHEARSED AND PREDICTABLE PRACTICES that provide structure to support efficient and effective learning.



SUPPORT STRUCTURES

BE EXPLICIT, BE CONSISTENT, BE ADAPTABLE

CHECK OUT LEADING RESEARCHERS



MESSAGING MATTERS: HOW SCHOOL LEADERS CAN INSPIRE TEACHERS, MOTIVATE STUDENTS, AND REACH COMMUNITIES

WILLIAM D. PARKER

When **rehearsed and predictable practices** are employed by educators in a remote or hybrid learning environment, the home-school partnership can be strengthened because parents know what to expect and can plan. Needed support structures to promote student success are possible. This text outlines messaging tactics to try when communicating home so families recognize that educators are accessible and ready to be an active member of the student support structure.

ACT NOW STRATEGIES AND TOOLS

BEST PRACTICE

ACCESSIBLE EDUCATORS

Relationship tension can develop between educators and those supporting student learning from home when families struggle to get the support they need. Ensuring families know how to maneuver through the requirements of remote learning is a quick win when affirming the home-to-school partnership. Providing families with the knowledge they need regarding expectations allows routines to be **established** in the home to support student success.

Consider **posting answers to frequently asked questions** in an easy to locate place. Keep the location of the posting consistent. Responses could be posted in a virtual classroom, on a school website, or even emailed out to families. Be transparent with families and provide them the information needed to plan for the support structures required in a remote or hybrid learning setting to ensure their student is successful. A frequently asked questions document can be created for students and a second document of frequently asked questions can be created for families too.

SEE IT IN ACTION

SAMPLE RESOURCE

	Code
Student Name Teacher Name	Grade Room Number
Prone	Enal
maght have travel on your other as well if you work with student students! Then delete this not	
For families:	
	about saxignments, progress, and other classroom news? meton as possible through one platform. Keep if simple, and
A: Try to convey as much infor- limit the number of messages. Q: How/where should my obl.	mation as possible through one platform. Keep if simple, and led keep brack of their assignments? or notation? Make sure families and students know your
A Try to convey as much infor- limit the number of messages. Q: How/where should my obl- A: Google calendar? Assignme expectations and that attacents Q: How can I contact you? H	mation as possible through one platform. Keep if simple, and led keep brack of their assignments? or notation? Make sure families and students know your
A. Try to convey as much infor- ind the number of messages. Q: Howlinhers should my obli- A: Google calendar? Assignme expectations and that attackers Q: How can I contact you? If A: Using one method is best as Q: What's the best way to sh	mellion as placable through one platform. New of ample, and follows have the sessionness? If the platform is the sessionness? If the platform is the sessionness is not your war, bearing to attry organized, we have high others you? If the profits the contact you? If the profits the contact war a profits on the complete and concerns so you can you got the file in these completes and concerns so you can

Support Structures COMMONLY ASKED QUESTIONS TEMPLATE



AVAILABLE ONLINE:

DITIONAL / 2020 PRACTICI

FAMILIES AS PARTNERS SUPPORTING TEACHING AND LEARNING AT HOME

ROUTINES

REHEARSED AND PREDICTABLE PRACTICES that provide structure to support efficient and effective learning.



ATTENDANCE & ENGAGEMENT

BE EXPLICIT, BE CONSISTENT, BE ADAPTABLE

TIERED PRACTICES FOR REMOTE OR HYBRID LEARNING³

Example Practices from Attendance Works

TIER 1

CLEAR AND CONSISTENT COMMUNICATION ABOUT SCHEDULES AND EXPECTATIONS

PREDICTABLE DAILY/WEEKLY ROUTINES

COMMUNITY BUILDING

PERSONALIZED OUTREACH TO FAMILIES **ABOUT ABSENCES**

RECOGNITION OF GOOD AND IMPROVED ATTENDANCE

MONITORING OF ATTENDANCE DATA TO ACTIVATE SUPPORTS AND IDENTIFY TRENDS

TIER 2

USING ABSENTEEISM DATA TO ACTIVATE **TARGETED SUPPORTS**

VIRTUAL FAMILY MEETING WHEN ABSENCES ADD-UP

INDIVIDUAL ATTENDANCE PLAN DEVELOPED WITH FAMILIES AND STUDENTS

ADDITIONAL TECH SUPPORT AND TRAINING FOR FAMILIES AND STUDENTS

TAILORED SUPPORTS

PARTICIPATION IN EXPANDED LEARNING

TIER 3

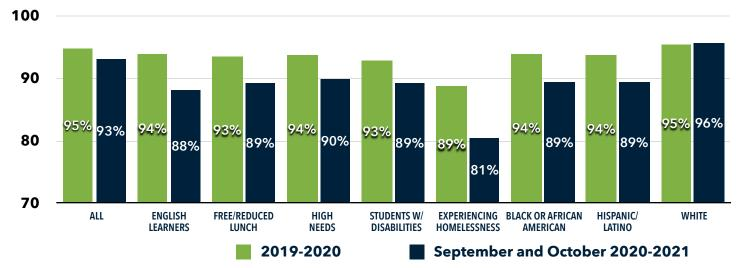
INTENSIVE OUTREACH TO LOCATE STUDENT AND FAMILY AND ASSESS SITUATION

COORDINATED CASE MANAGEMENT WITH

MULTIPLE SYSTEMS INCLUDING CHILD WELFARE, MENTAL HEALTH, HEALTH, HOUSING/HOMELESSNESS, AND JUVENILE JUSTICE (AS A LAST RESORT)



CONNECTICUT 19-20 AND 20-21 ATTENDANCE RATE?



ROUTINES

REHEARSED AND PREDICTABLE PRACTICES that provide structure to support efficient and effective learning.



ATTENDANCE & ENGAGEMENT

BE EXPLICIT, BE CONSISTENT, BE ADAPTABLE

USE THE TOOLS BELOW TO REFLECT AND PLAN

Check your strengths and write notes related to your existing practices and future plans. As you record your thoughts remember to be explicit, consistent, and adaptable. After you've reflected, use the chart below to share ideas with your colleagues.

CELEBRATE YOUR CURRENT SUCCESSES:
RECORD IDEAS YOU'D LIKE TO EXPLORE FURTHER:
IDENTIFY SUPPORT AND RESOURCES YOU WILL NEED:

ROUTINES


REHEARSED AND PREDICTABLE PRACTICES that provide structure to support efficient and effective learning.



ATTENDANCE & ENGAGEMENT

BE EXPLICIT, BE CONSISTENT, BE ADAPTABLE

CHECK OUT LEADING RESEARCHERS



DEALING WITH DIFFICULT PARENTS

TODD WHITAKER AND DOUGLAS J. FIORE

Dealing with difficult parents can be stressful for educators. In a remote or hybrid learning environment finding communication methods to engage parents and develop a positive partnership is critical. In this text, effective ways to not only deal with difficult parents, but to turn around the situation so interactions become productive are shared. Research shows when a strong home-to-school partnership exists student attendance is better and engagement in learning increases.

ACT NOW STRATEGIES AND TOOLS

BEST PRACTICE

TACTICAL TOUCHPOINTS

Families face more obstacles than ever before that may prevent them from being involved in their student's education in a productive way. Single family households, parents at work, illness, and the loss of loved ones during the pandemic are all issues that present challenges for families to partner in a remote or hybrid learning environment.

Not all families have a positive perspective of schools. Negative experiences when they were in school themselves have colored their view of schools today. Even some families who view schools in a positive light, have lost faith in the educational process during the pandemic.

Educators can work to rebuild the relationship with families as partners in remote and hybrid learning environments through the use of **engaging instructional strategies**. While a virtual classroom can feel isolating for students and families, through innovative and creative practices, educators can bring the "hook" back to learning.

SEE IT IN ACTION

SAMPLE RESOURCE



Attendance & Engagement **ENGAGEMENT TOOLS IN ONLINE** CONFERENCING PLATFORMS



AVAILABLE ONLINE:

RESOURCES

MATERIALS, TOOLS, AND SUPPLIES that students use to support active learning and skill development.



LEARNING ENVIRONMENT

BE EXPLICIT, BE CONSISTENT, BE ADAPTABLE

TRADITIONAL BEST PRACTICES WITH A TWEAK

CLASSROOM MANAGEMENT

- ORGANIZING THE ENVIRONMENT²⁰ Teachers organize students, space, time, and materials to maximize student learning.
- **DEFINE EXPECTATIONS**⁹ Teachers define procedures, routines, and expectations to maximize student learning.
- ADAPT TRADITIONAL PRACTICES⁹ In a remote or hybrid environment, teachers adapt practices, as classroom management structures remain important. Many traditional practices are transferable.

SPACE SUGGESTIONS FOR FAMILIES 10

CONSISTENT

Identify a **dedicated space** to support forming habits

ORGANIZED

Keep **supplies** needed for learning in the space

STRUCTURED

Develop **plans and** rules for the space. For example, leave the space for meals



BUILDING HOME LEARNING SPACES

Communities and the Field in Action

- **DESKS BUILT BY VOLUNTEERS & STUDENTS** Volunteers are building desks to donate to students, for use at home, to support remote learning.
- **DISTRICT-PROVIDED SUPPLIES** Districts are providing supplies and tools that might be necessary to address students' personalized needs.
- WEB CONFERENCING PRACTICES Teachers are providing students with common virtual backgrounds and/or adapting video requirements.
- **SUPPLY LISTS** Districts are providing families with lists of needed supplies and materials.

THE GLOBAL IMPACT ON EDUCATION 18

"The COVID-19 PANDEMIC has created the LARGEST **DISRUPTION OF EDUCATION SYSTEMS IN HISTORY.**

affecting nearly 1.6 billion learners in more than 190 countries and all continents. Closures of schools and other learning spaces have IMPACTED 94 PERCENT OF THE **WORLD'S STUDENT POPULATION."** - United Nations

RESOURCES

MATERIALS, TOOLS, AND SUPPLIES that students use to support active learning and skill development.



LEARNING ENVIRONMENT

BE EXPLICIT, BE CONSISTENT, BE ADAPTABLE

USE THE TOOLS BELOW TO REFLECT AND PLAN

Check your strengths and write notes related to your existing practices and future plans. As you record your thoughts remember to be explicit, consistent, and adaptable. After you've reflected, use the chart below to share ideas with your colleagues.

CELEBRATE YOUR CURRENT SUCCESSES:
RECORD IDEAS YOU'D LIKE TO EXPLORE FURTHER:
IDENTIFY SUPPORT AND RESOURCES YOU WILL NEED:

RESOURCES


MATERIALS, TOOLS, AND SUPPLIES that students use to support active learning and skill development.



LEARNING ENVIRONMENT

BE EXPLICIT, BE CONSISTENT, BE ADAPTABLE

CHECK OUT LEADING RESEARCHERS



THE FIRST DAYS OF SCHOOL: HOW TO BE AN EFFECTIVE **TEACHER**

HARRY WONG AND ROSEMARY T. WONG

It is important that students have the resources they need to be successful in a remote or hybrid learning environment. A well-stocked learning environment includes the materials, supplies, and tools a student will need to learn; as well as, the physical space needed. This text dives into how an educator can support the establishment of a well-equipped learning environment.

ACT NOW STRATEGIES AND TOOLS

BEST PRACTICE

ORGANIZE AND ADAPT


In a traditional learning environment, the resources needed to create a positive learning space are supplied in large part by the school. The classroom environment is traditionally composed of desks, work tables, whiteboards, cubbies, and other furniture that gives students an inviting place to learn.

In a remote learning environment, the physical learning space is located outside of the school building and has moved to the student's home, childcare facility, or the home of a family member or caregiver who is supporting student learning in this new environment. Not all students have equitable access to a physical space to learn.

Educators can support families as partners in developing a learning environment at home that is well equipped by offering families a remote learning space checklist to help with the preparation of a student's learning space. As the school year goes on, sharing this checklist a second time is a great idea as supplies are used and learning needs and situations for students change with time.

SEE IT IN ACTION

SAMPLE RESOURCE



Learning Environment REMOTE LEARNING SPACE CHECKLIST



AVAILABLE ONLINE:

RESOURCES

MATERIALS, TOOLS, AND SUPPLIES that students use to support active learning and skill development.



INSTRUCTIONAL TOOLS

BE EXPLICIT, BE CONSISTENT, BE ADAPTABLE

TRADITIONAL BEST PRACTICES WITH A TWEAK

INSTRUCTIONAL TOOL SELECTION 9

SELECT TOOLS WITH PURPOSE

Focus on what needs to be accomplished in the learning process. Then, identify supportive resources. Don't fall victim to chasing fun technology.

REVIEW AGE-APPROPRIATENESS

Consider whether the tool is developmentally appropriate. Additionally, minimal adult assistance should be required.

IDENTIFY ACCESSIBILITY FEATURES

Consider whether the tool has accessibility features that support student learning and comply with federal and state requirements.

FOLLOW DISTRICT PROCEDURES

Districts often have procedures educators must follow before adopting a technology for use with students. For example, there may be district tool compliance structures to ensure the protection of student data.

REMOTE LEARNING DEFINITIONS

Introduce Families to Important Vocabulary¹⁰

SYNCHRONOUS

Distance/virtual learning that happens in real-time during live sessions

ASYNCHRONOUS

Distance/virtual learning that happens at a student's own pace when they are not connected with the class

LEARNING MANAGEMENT SYSTEMS

Introducing Families to the Instructional System¹⁰

- **IDENTIFY SYSTEMS AND THEIR PURPOSE** Many schools use a Learning Management System (LMS) to deliver instruction. Google Classroom is common.
- LOGIN INFORMATION Provide families with information related to how their child logs into primary learning solutions.
- HIGHLIGHT KEY FEATURES Showcase key features that can aid students' learning. Families can reinforce use of tools.
- **OUTLINE PROTOCOLS** Districts are providing families with lists of needed supplies and materials.

METHOD NOT THE MEDIUM MATTERS9



- •SETTING (remote or face-to-face) DOESN'T **DETERMINE EFFECTIVENESS** of instruction.
- The METHODS OF TEACHING, not the medium MATTERS.

•LEVERAGE TOOLS

WITH A HIGHER learning EFFECT size. For example, interactive videos and intelligent tutoring systems.

RESOURCES

MATERIALS, TOOLS, AND SUPPLIES that students use to support active learning and skill development.



INSTRUCTIONAL TOOLS

BE EXPLICIT, BE CONSISTENT, BE ADAPTABLE

USE THE TOOLS BELOW TO REFLECT AND PLAN

Check your strengths and write notes related to your existing practices and future plans. As you record your thoughts remember to be explicit, consistent, and adaptable. After you've reflected, use the chart below to share ideas with your colleagues.

CELEBRATE YOUR CURRENT SUCCESSES:
RECORD IDEAS YOU'D LIKE TO EXPLORE FURTHER:
IDENTIFY SUPPORT AND RESOURCES YOU WILL NEED:

RESOURCES


MATERIALS, TOOLS, AND SUPPLIES that students use to support active learning and skill development.



INSTRUCTIONAL TOOLS

BE EXPLICIT, BE CONSISTENT, BE ADAPTABLE

CHECK OUT LEADING RESEARCHERS



BLENDED: USING DISRUPTIVE INNOVATION TO IMPROVE SCHOOLS

MICHAFI B. HORN AND HEATHER STAKER

The pandemic has forced the integration of technology into the physical classroom and opened the door to learning opportunities in the virtual classroom. This text provides a variety of **practical and research** based strategies for educators to successfully integrate instructional technology tools into daily educational experiences.

ACT NOW STRATEGIES AND TOOLS

BEST PRACTICE


STRATEGIC SELECTIONS

Since the start of the pandemic, educators have been integrating instructional technologies into remote and hybrid learning environments to enhance the learning experience students encounter. Educators have been attending professional development watching tutorial videos, and partnering with opportunities, colleagues to learn how to use the various instructional tools now being leveraged. The learning curve is steep, but educators are up for the challenge.

Families are facing a similar learning curve in supporting students with the use of the many instructional tools being harnessed by educators. Consider being strategic with instructional tool selection. When possible, have consistent tool use across grade levels, departments, buildings, or the school district. Also, inform families of the instructional tools being used in a remote or hybrid learning environment. Creating a classroom software list to share with families is a practical strategy to support families as partners in a remote or hybrid learning setting.

SEE IT IN ACTION

SAMPLE RESOURCE



Instructional Tools CLASSROOM SOFTWARE LIST



AVAILABLE ONLINE:

RESOURCES

MATERIALS, TOOLS, AND SUPPLIES that students use to support active learning and skill development.



TECHNOLOGY TOOLS

BE EXPLICIT, BE CONSISTENT, BE ADAPTABLE

TRADITIONAL BEST PRACTICES WITH A TWEAK

PARTNERING TO ENABLE REMOTE & HYBRID LEARNING 14



PERSONAL LEARNING DEVICES

- **Each student** should have their **own reliable device** so they can participate at the same
- Inform parents of device distribution opportunities.
- Offer families **technical support resources** and options.



INTERNET ACCESS

- **Home high-speed internet** access is critical for supporting continuity of learning.
- When districts can't provide home solutions, implement alternatives (e.g., WIFI in parking lots).
- Inform families of hotspot loan opportunities.



SAFETY, PRIVACY, AND RESPONSIBILITIES

- **Inform parents** about the **data security and privacy protections** in place at the district.
- Share resources with parents related to digital citizenship and data security best practices.

INTRODUCING FAMILIES TO VIDEO CONFERENCING SYSTEMS¹⁰

- **IDENTIFY SYSTEMS AND THEIR PURPOSE**

Many schools use a video conferencing tool to deliver synchronous/real-time instruction. Zoom is common.

- **OUTLINE PROTOCOLS**

Provide families with synchronous learning expectations. For example, students coming on time and prepared.

EXPLAIN CAMERA ETIQUETTE

Remind parents to encourage children to stay in one place and be aware of the visual field of the camera.

HIGHLIGHT KEY FEATURES

Make sure students and families know how to use features like mute/unmute and raising their hand.

DEVELOP CAMERAS & BACKGROUND PLANS

It is helpful for the teacher to see students' faces. Consider accommodations to promote camera use. For example, providing universal virtual backgrounds and showing students how to turn off the self-view feature.

RESOURCES

MATERIALS, TOOLS, AND SUPPLIES that students use to support active learning and skill development.



TECHNOLOGY TOOLS

BE EXPLICIT, BE CONSISTENT, BE ADAPTABLE

USE THE TOOLS BELOW TO REFLECT AND PLAN

Check your strengths and write notes related to your existing practices and future plans. As you record your thoughts remember to be explicit, consistent, and adaptable. After you've reflected, use the chart below to share ideas with your colleagues.

CELEBRATE YOUR CURRENT SUCCESSES:
RECORD IDEAS YOU'D LIKE TO EXPLORE FURTHER:
IDENTIFY SUPPORT AND RESOURCES YOU WILL NEED:

RESOURCES


MATERIALS, TOOLS, AND SUPPLIES that students use to support active learning and skill development.



TECHNOLOGY TOOLS

BE EXPLICIT, BE CONSISTENT, BE ADAPTABLE

CHECK OUT LEADING RESEARCHERS



CREATING A DIGITAL RICH CLASSROOM: TEACHING AND LEARNING *IN A WEB 2.0 WORLD*

MEG ORMISTON

Technology can increase student engagement, but when the technology is not working, it can be the greatest hurdle to overcome in a remote or hybrid learning environment. In this text, educators will find information about technology tools that increase student engagement and how to leverage these technology tools to support student success.

ACT NOW STRATEGIES AND TOOLS

BEST PRACTICE

PROACTIVE PLANNING

A reported frustration from families supporting students learning in remote or hybrid learning environments is the challenge faced with the technology itself. Families struggle to connect to the internet, troubleshoot technical problems, and download required assignments.

When supporting learners in a virtual setting, you never know when a technology challenge might arise. Educators can help families and strengthen the home-to-family partnership by planning ahead.

Consider opportunities for proactive planning. For example, create a resource of frequently asked technology questions for families to use when a technology challenge is encountered.

Ideally, when a technology challenge occurs, a family would be able to reach out for support. If it is late at night or over a weekend, a technology FAQs document might be a helpful substitute or temporary framework to support families as partners.

SEE IT IN ACTION

SAMPLE RESOURCE



Technology Tools TECHNOLÓGY FAQs



AVAILABLE ONLINE:

REFERENCES

- ¹ Aguilar, E. (2011). 20 Tips for Developing Positive Relationships With Parents. Edutopia. https://www.edutopia.org/blog/20-tips-developing-positive-relationships-parents-elena-aquilar
- ² Association for Supervision and Curriculum Development (ASCD). (2014). Whole School Whole Community Whole Child: A collaborative approach to learning and health. http://www.ascd.org/ASCD/pdf/siteASCD/publications/wholechild/wscc-a-collaborative-approach.pdf
- ³ Attendance Works. (2020). Examples of Tiered Practices for Distance or Hybrid Learning. <a href="https://www.attendanceworks.org/chronic-absence/addressing-chronic-absence/address
- ⁴ Center on the Developing Child at Harvard University. *Building the Core Skills Youth Need for Life*. https://developingchild.harvard.edu/guide/a-guide-to-executive-function/
- ⁵ Center on the Developing Child at Harvard University (2014). Enhancing and Practicing Executive Function Skills with Children from Infancy to Adolescence. https:// developingchild.harvard.edu/quide/a-quide-to-executive-function/
- ⁶ Common Sense Media, & SurveyMonkey. (2020, August). *Common Sense Media*|SurveyMonkey poll: COVID and the return to schools. https://www.surveymonkey.com/curiosity/common-sense-media-school-reopening/
- ⁷Connecticut State Department of Education. (2020, Nov). Student Attendance Report for Year-to-Date as of October 2020. Retrieved from http://edsight.ct.gov/relatedreports/MonthlyAttendanceOctober2020Report.pdf
- 8 Eskreis-Winkler, L. (2021). *Take-Home Skill: Deliberate Practice for Students*. UC Berkeley Greater Good Science Center (GGSC). https://ggie.berkeley.edu/practice/take-home-skill-deliberate-practice-for-students/#tab_2
- ⁹ Fisher, D., Frey, N., & Hattie, J. (2021). *The Distance Learning Playbook Grades K-12: Teaching for engagement & impact in any setting*. Corwin Press, a Sage Publishing Company.
- ¹⁰ Fisher, D., Frey, N., Hattie, J., & Wiseman, R. (2021). *The Distance Learning Playbook for Parents*. Corwin Press, a Sage Publishing Company.
- ¹¹ Learning Heroes, & Edge Research. (2018, March). Developing Life Skills in Children: A Road Map for Communicating with Parents. https://right-netdna-ssl.com/wp-content/uploads/2018/05/DLS-Report-2018-for-distribution-single-pages.pdf
- ¹²Learning Heroes, & Edge Research. (2020, May). *Parents 2020: COVID-19 closures a redefining moment for students, parents & schools*. https://right-netdna-ssl.com/wp-content/uploads/2020/11/LH_2020-Parent-Survey.pdf
- ¹³ National Association of School Psychologists. (2020). *Helping Children Cope With Changes Resulting From COVID-19*. https://www.nasponline.org/resources-and-publications/resources-and-podcasts/school-climate-safety-and-crisis/health-crisis-resources/helping-children-cope-with-changes-resulting-from-covid-19">https://www.nasponline.org/resources-and-publications/resources-and-podcasts/school-climate-safety-and-crisis/health-crisis-resources/helping-children-cope-with-changes-resulting-from-covid-19">https://www.nasponline.org/resources-and-publications/resources-and-podcasts/school-climate-safety-and-crisis/health-crisis-resources/helping-children-cope-with-changes-resulting-from-covid-19">https://www.nasponline.org/resources-and-podcasts/school-climate-safety-and-crisis/health-crisis-resources/helping-children-cope-with-changes-resulting-from-covid-19">https://www.nasponline.org/resources-and-podcasts/school-climate-safety-and-crisis/health-crisis-resources/helping-children-cope-with-changes-resulting-from-covid-19">https://www.nasponline.org/resources-and-podcasts/school-climate-safety-and-crisis/health-crisis-resources/helping-children-cope-with-changes-resources/helping-children-cope-with-changes-resources/helping-children-cope-with-changes-resources/helping-children-cope-with-changes-resources/helping-children-cope-with-changes-resources/helping-children-cope-with-changes-resources/helping-children-cope-with-changes-resources/helping-children-cope-with-changes-resources/helping-children-cope-with-changes-resources/helping-children-cope-with-changes-resources/helping-children-cope-with-changes-resources/helping-children-childre
- ¹⁴ Office of Educational Technology at United States of America Department of Education. (2020). *Parent and Family Digital Learning Guide*. https://tech.ed.gov/publications/digital-learning-guide/parent-family/
- ¹⁵ Porterfield, K., & Caries, M. (2008). Why School Communication Matters: Strategies from PR professionals. Rowman & Littlefield Education.
- ¹⁶The IRIS Center. (2008, 2020). Family engagement: Collaborating with families of students with disabilities. https://iris.peabody.vanderbilt.edu/module/fam/
- 17 The IRIS Center. (2020). Parents: Supporting learning during the COVID-19 pandemic. https://iris.peabody.vanderbilt.edu/module/c19/
- ¹⁸ United Nations. (2020, August). Policy Brief: Education during COVID-19 and beyond. Retrieved from https://www.un.org/sites/un2.un.org/files/sq_policy_brief_covid-19_and_education_august_2020.pdf
- ¹⁹ Whitaker, T., & Fiore, D. (2016). *Dealing with Difficult Parents*. Routledge Taylor & Francis Group.
- ²⁰ Wong, H., & Wong, R. (2004). The First Days of School: How to be an effective teacher. Harry K. Wong Publishing, Inc.



Rethink K-12 Education Models
TEACHING IN REMOTE LEARNING ENVIRONMENTS

Developed March 2021